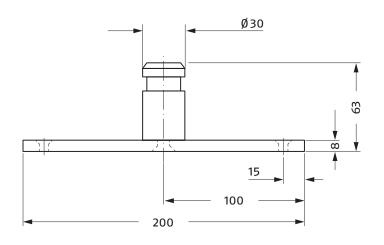
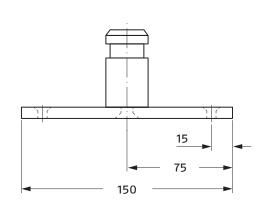
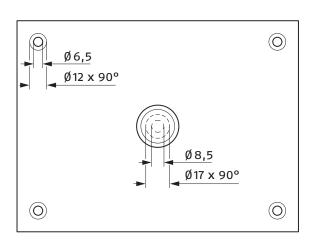
## **WALL MOUNT**

## with DIN 14640 pivot pin







| Dimensions            | 200 x 150 x 8 mm   |
|-----------------------|--|
| Dead weight           | 0.75 kg  |
| Material              | Corrosion-proof aluminium  |
| Mounting              | Using 4 countersunk head screws $\emptyset$ 6 mm, length depending on type of substrate (not included in the package).   |
| Possible adjustments  | Vertical and horizontal, locking by means of a star knob   |
| Range of applications | The wall mount is particularly well suited for repetitive applications in which the lamp is supposed to be installed and removed quickly. A suitable mains outlet should be available. |
| Application examples  | Buildings, cranes, construction machines, ski lifts, fairground rides, special events, etc.  |



KARL Meister GMBH